

How do transport buyers and suppliers prioratize green transport practices?

Results from a large-scale survey on the Swedish market

Amer Jazairy



Transport practices





e change air pollution











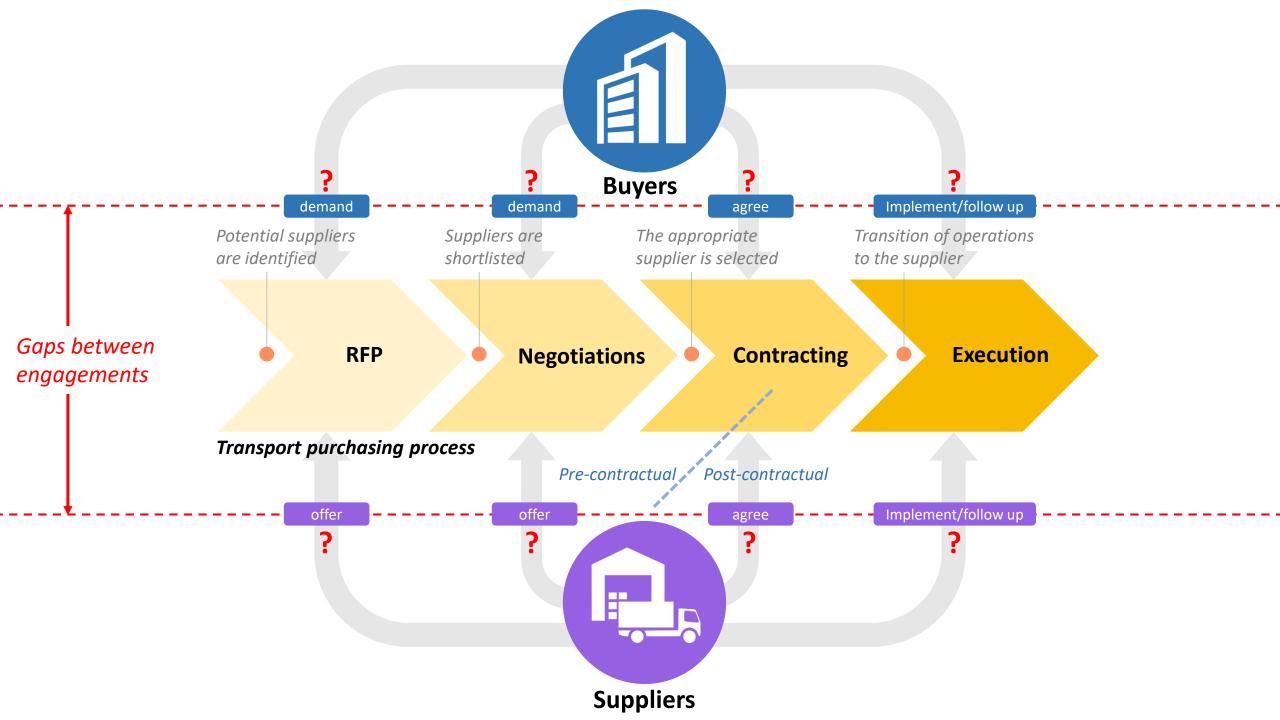
final call

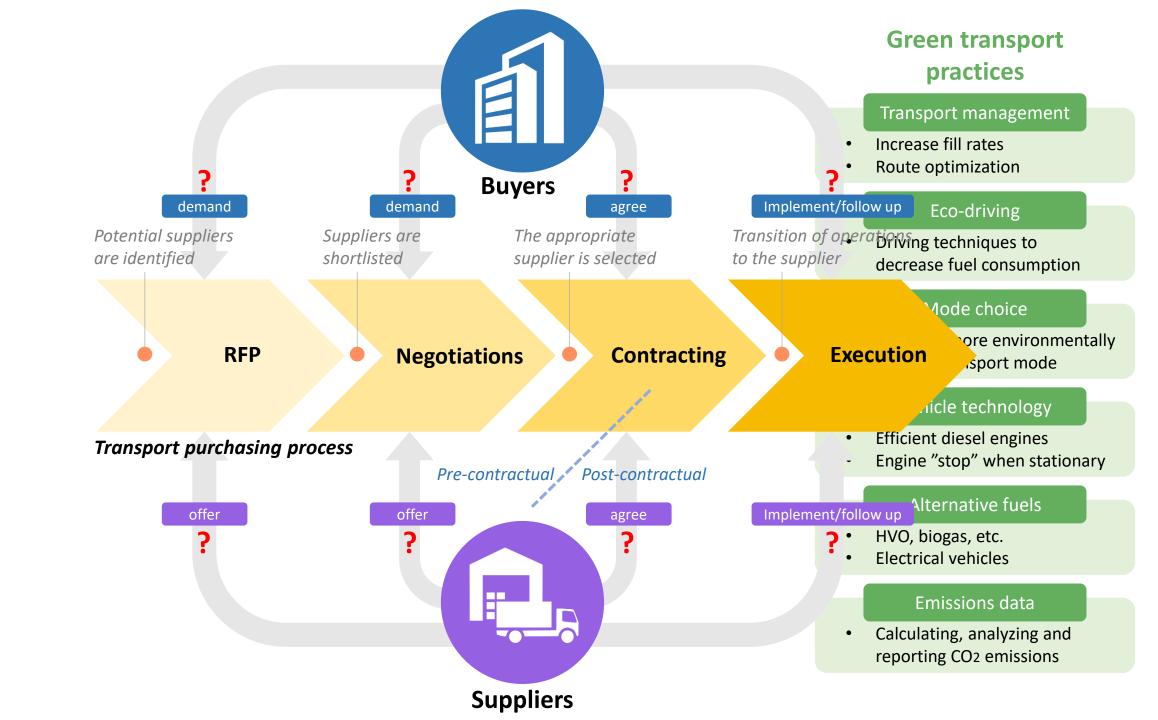
"Greening" of

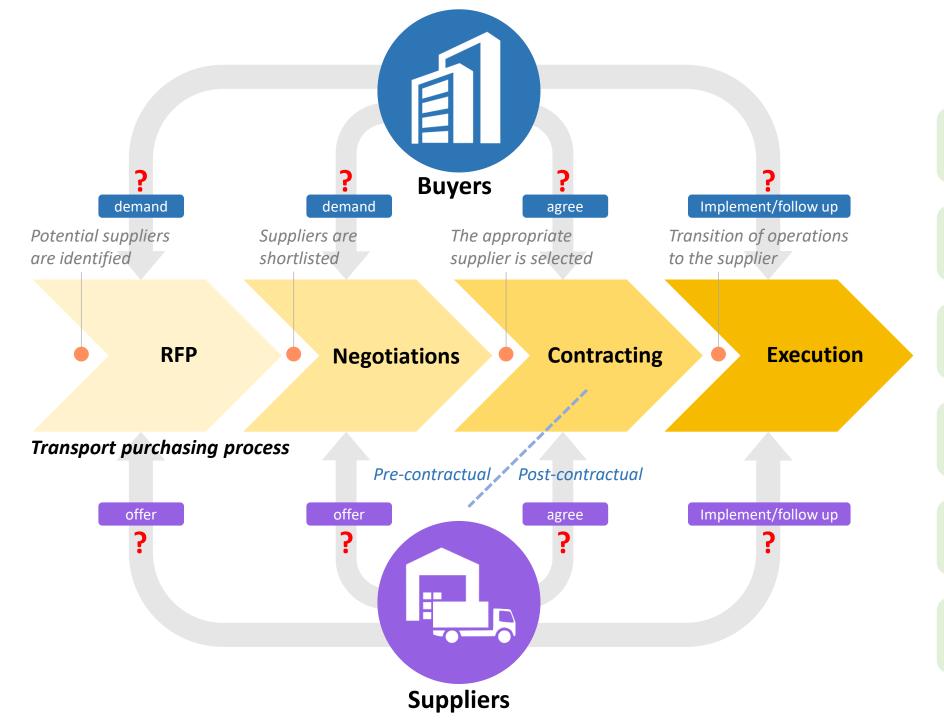
Transport practices



expertise







Green transport practices

Transport management

- Increase fill rates
- Route optimisation

Eco-driving

 Driving techniques to decrease fuel consumption

Mode choice

 Shift to a more environmentally friendly transport mode

Vehicle technology

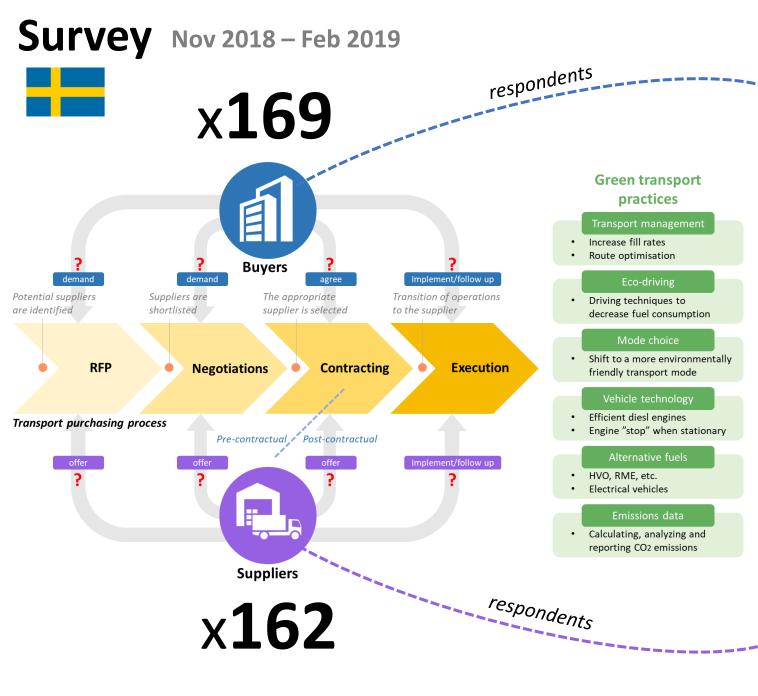
- Efficient diesel engines
- Engine "stop" when stationary

Alternative fuels

- HVO, biogas, etc.
- Electrical vehicles

Emissions data

Calculating, analyzing and reporting CO₂ emissions



Industry	n	%
Manufacturing (incl. automotive, machines,	85	50.3
metals, electronics, paper, furniture,)		
Wholesales (incl. household appliances,	44	26.0
medical equipment, building material,)		
Retail (incl. garments, computers and	16	9.5
electronics, cosmetics,)		
Food production (incl. meat production,	12	7.1
seafood, bakeries,)		,
Construction (incl. buildings, roads,)	6	3.6
IT & telecommunication	3	1.8
Others	3	1.8
Job position	n	%
Top management	n 9	% 5.3
•		
Top management	9	5.3
Top management Logistics/supply chain manager	9 113	5.3 66.9
Top management Logistics/supply chain manager Transportation manager	9 113 8	5.3 66.9 4.7
Top management Logistics/supply chain manager Transportation manager Purchasing manager	9 113 8 26	5.3 66.9 4.7 15.4
Top management Logistics/supply chain manager Transportation manager Purchasing manager Environmental manager	9 113 8 26 5	5.3 66.9 4.7 15.4 3.0
Top management Logistics/supply chain manager Transportation manager Purchasing manager Environmental manager Sales manager	9 113 8 26 5 2	5.3 66.9 4.7 15.4 3.0 1.2
Top management Logistics/supply chain manager Transportation manager Purchasing manager Environmental manager Sales manager	9 113 8 26 5 2	5.3 66.9 4.7 15.4 3.0 1.2
Top management Logistics/supply chain manager Transportation manager Purchasing manager Environmental manager Sales manager	9 113 8 26 5 2	5.3 66.9 4.7 15.4 3.0 1.2
Top management Logistics/supply chain manager Transportation manager Purchasing manager Environmental manager Sales manager Others	9 113 8 26 5 2 6	5.3 66.9 4.7 15.4 3.0 1.2 3.6

8

36

10

15

4.9

1.9

22.2

6.2

9.3

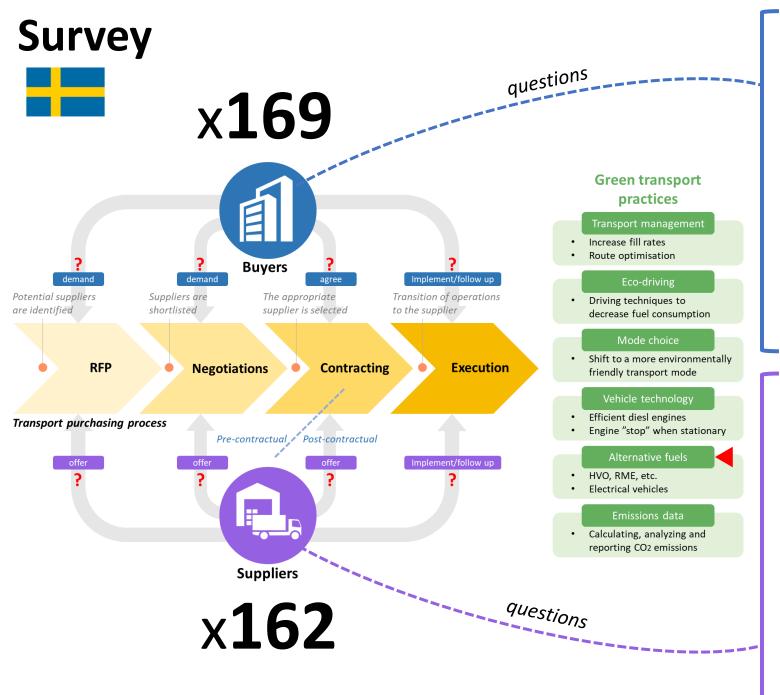
Transportation manager

Environmental manager

Purchasing manager

Sales manager

Others



To what extent do you <u>demand/agree on/implement</u> & follow up alternative fuels (e.g. HVO, electrical vehicles) with your transport suppliers in each of the following transport purchasing phases?

	very low				very high
RFP	\bigcirc	\bigcirc	\bigcirc	\bigcirc	\bigcirc
Negotiations	\bigcirc	\bigcirc	\bigcirc	\bigcirc	\bigcirc
Contracting	\bigcirc	\bigcirc	\bigcirc	\bigcirc	\bigcirc
Execution	\bigcirc	\bigcirc	\bigcirc	\bigcirc	\bigcirc
We don't demand this					

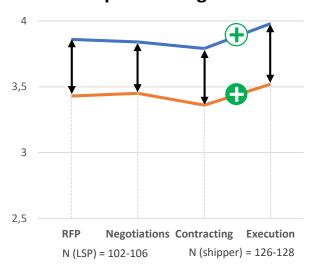
To what extent do you <u>offer/agree on/implement & follow up alternative fuels (e.g. HVO, electrical vehicles)</u> with your transport buyers in each of the following transport purchasing phases?

	very low	very high			
RFP	\bigcirc	\bigcirc	\bigcirc	\bigcirc	\bigcirc
Negotiations	\bigcirc	\bigcirc	\bigcirc	\bigcirc	\bigcirc
Contracting	\bigcirc	\bigcirc	\bigcirc	\bigcirc	\bigcirc
Execution	\bigcirc	\bigcirc	\bigcirc	\bigcirc	\bigcirc

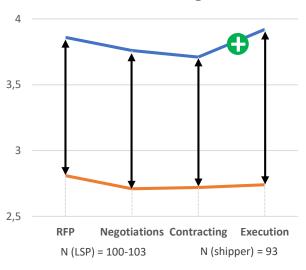
We don't offer this

Findings

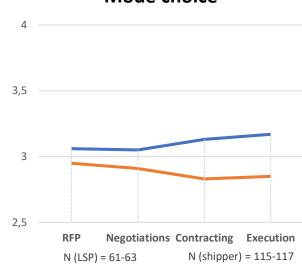
Transport management



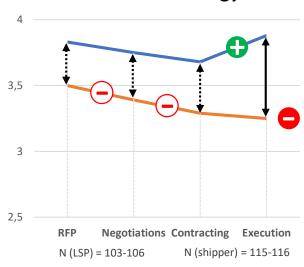
Eco-driving



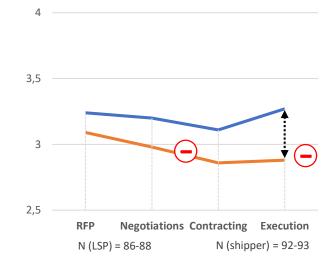
Mode choice



Vehicle technology



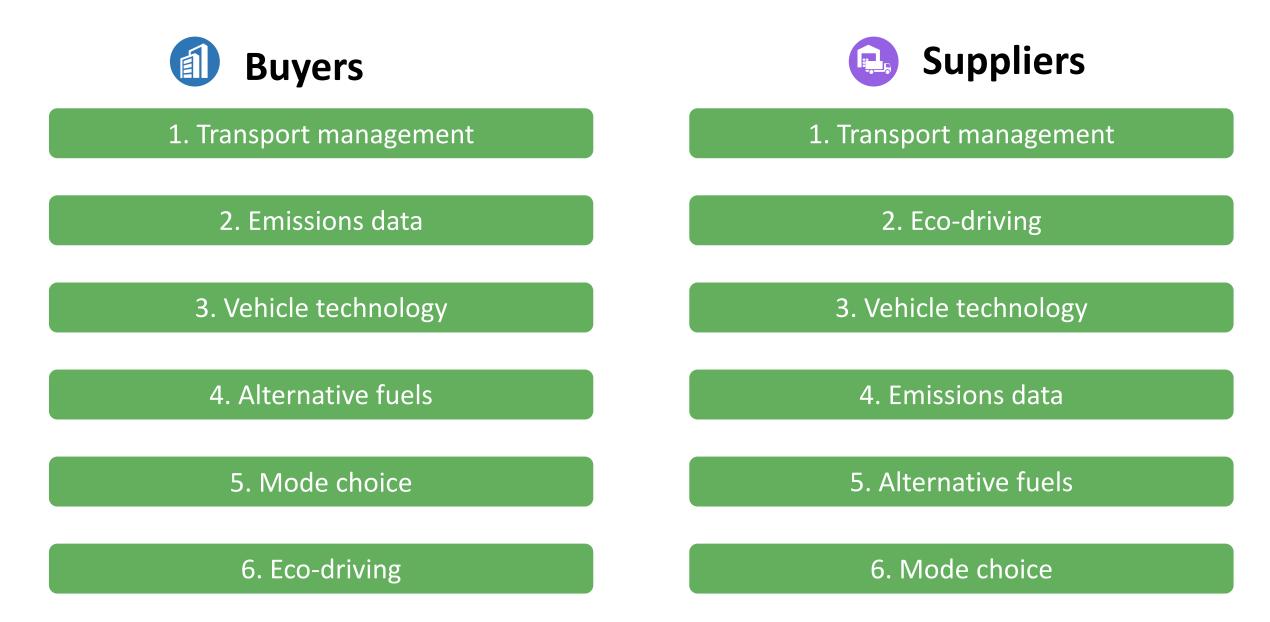
Alternative fuels



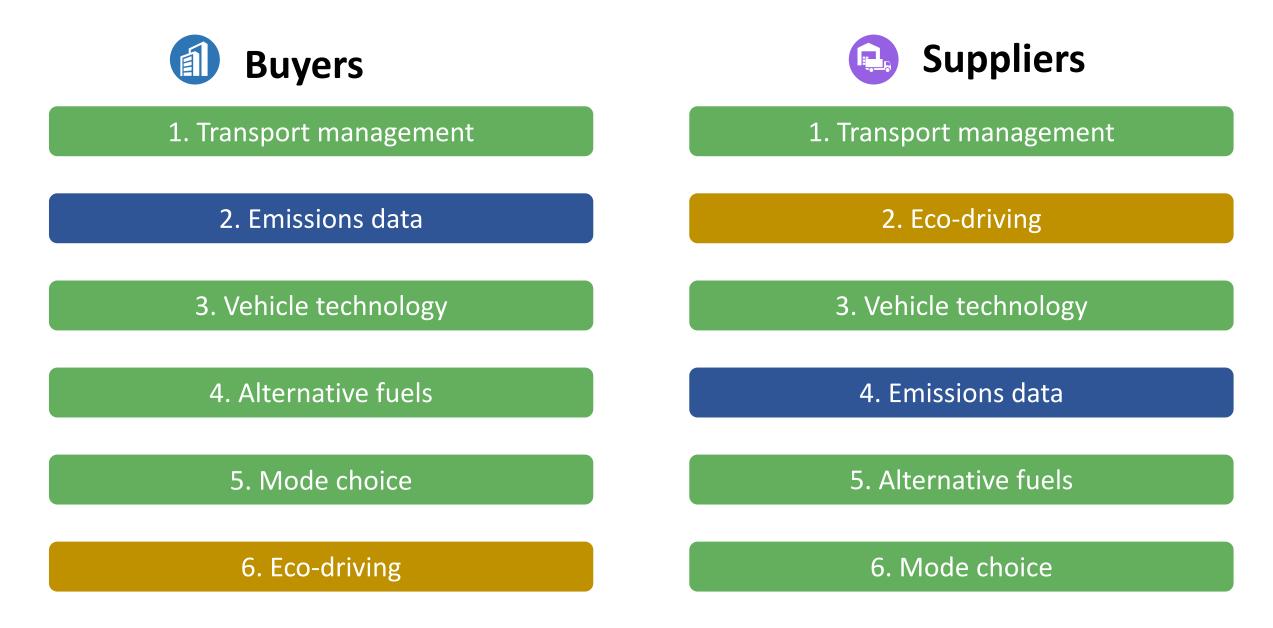
Emissions data



Prioratization of green transport practices in the Swedish market



Prioratization of green transport practices in the Swedish market





Thank you Questions?

